MINISTERIO
DE EDUCACIÓN, FORMACIÓN PROFESIONAL
Y DEPORTES

LANGUAGE ASSISTANTS PROGRAM

Language Assistants Websit





ORIENTATION AND ADMINISTRATIVE PROCEDURES

- **□** Language Assistants Guide in Spain 2024-25
- ☐ Information and resources
- Bank account and monthly stipend
- ☐ Health insurance
- □ Absences and leaves
- ☐ Residency card (Registration and TIE)
- □ Other matters



LANGUAGE ASSISTANTS GUIDE

The content of this presentation is available in greater detail in the

Language Assistants Guide



Please, read it closely and familiarize yourself with its content.



INFORMATION AND RESOURCES

The <u>program website</u> also contains presentations that might be useful, such as:

- ☐ The Spanish Educational System:

 Elementary Education, High school
 - Education, and Official Language Schools
- ☐ Language Assistant duties
- ☐ Classroom activities for different educational levels
- ☐ Prior language assistants' experiences



What you must know about:

- 1. Receiving your monthly stipend
- 2. Health insurance
- 3. Applying for your Residency Card (TIE)

Step 1: OPEN A BANK ACCOUNT

Required documents:

- Placement Letter from the Ministry
- Passport
- NIE (Foreigner Identification Number) usually appears on the visa

(In some banks, a temporary bank account may be open without a NIE by presenting a passport or equivalent identification document and the placement letter)





Step 2: INFORM THE MINISTRY ABOUT YOUR BANK ACCOUNT DETAILS

The account number must have this format:

TWO (2) letters: ES and 22 digits

Example: ES 76 2077 0024 0031 0257 5766

Your bank account information (and NIE) must be provided to the Ministry through the Profex platform as soon as possible. Instructions on how to do this should have been sent to you by email.

In order for you to receive your **October stipend** as quickly as possible, it is necessary for the Ministry to receive your bank details **before October 10th**

Step 3: YOUR SCHOOL MUST INFORM THE MINISTRY ABOUT YOUR START DATE

The school will fill out a form and send it to the Ministry with your exact start date.

USEFUL INFORMATION

- ☐ Stipends for each month will be sent out during the first 2 weeks of the following month.
- ☐ If you cannot registered your bank account before October 10th, you will receive October and November stipend together in December.
- ☐ Do not close your Spanish bank account before you have received your last stipend.



HEALTH INSURANCE WITH GHIC

ONLY FOR BRITISH LANGUAGE ASSISTANTS

What to do if you need urgent health care?

With a **European Health Insurance Card or Global Health Insurance Card (GHIC)** you must go to the **emergency department of a PUBLIC hospital or health centre.**





Remember: Public Health does NOT cover the cost of medicines. Care in the case of chronic or pre-existing illnesses is NOT covered.

HEALTH INSURANCE WITHOUT EHIC

FOR ALL OTHER LANGUAGE ASSISTANTS

- The Ministry will provide a private health insurance policy for language assistants without access to the European Health Insurance Card.
- The Ministry takes care of all procedures to formalise the insurance policy.
- The insurance company (**ASISA**) will send you an email with your virtual card until you receive the physical card in your assigned school.
- The ASISA website lists all the authorised health centres or hospitals where you must go in case you are sick.





HEALTH INSURANCE WITHOUT EHIC

- Remember that you should NOT go to any public health care centre.
- You must locate the private centres in your area that are associated with your insurer: ASISA.





HEALTH INSURANCE WITHOUT EHIC

Neither private healthcare provided by the Ministry nor public healthcare will, under any circumstances, cover:



- Total cost of medicines
- Treatment of chronic diseases
- Treatment of pre-existing diseases



ABSENCES AND LEAVES OF ABSENCE

ABSENCES AND LEAVES OF ABSENCE

- Your mentor teacher, head of studies, or principal should be informed of any absence as soon as possible. You will need to provide written proof by a doctor explaining the reason for your absence.
- Your school administration will inform the Ministry of any unexcused absences or repeated tardiness. Your monthly stipend may be affected.
- If for any unforeseen reason you need a leave of absence, for a maximum of one week, you must let your school administration know, and they will provide you with a schedule for the missed classes.



FOREIGNER IDENTITY CARD – Step 1

Applying for a TIE

On your visa, you should have a NIE.
 This is simply your identification number. If you do not have one, you will be assigned a NIE when you apply for your TIE (physical document).



Where to get it?

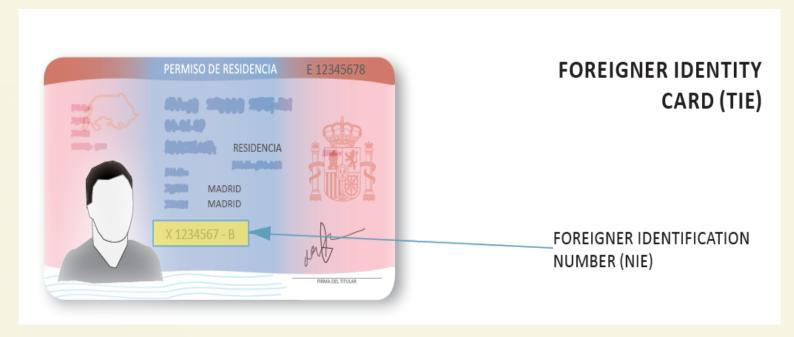
At the "Oficina de Extranjería"
 (immigration office or police station).

OFICINAS DE EXTRANJERIA



IF YOU ARE NOT AN EU CITIZEN

Even if you already have your NIE on your visa, you must apply for a FOREIGNER IDENTITY CARD (TIE) on which your NIE will appear:





WHERE TO APPLY

At the "Oficina de Extranjería" (immigration office or police station) near your assigned city or town, on the web:

CITA PREVIA EXTRANJERIA

Having a Spanish telephone number (6xxx) is the easiest way to apply. You can also use a foreign telephone number (9 to 10 digits including your country code with the + sign in front of it). In this case you will receive the verification code necessary to confirm the appointment by email.

FOREIGNER IDENTITY CARD – Step 4

HOW TO APPLY

> By	providing the following documents:
	Original and a photocopy of your passport with the border entry stamp
	made at the checkpoint, and visa .
	I Three recent passport-sized color photographs with a white background
	Original and a photocopy of the Placement Letter issued by the Ministry
	of Education.
	Proof of payment of the corresponding fee (Tasa 790 012).
	Official form EX-17 , in duplicate, fully completed and signed.

> By paying the corresponding fee Tasa790_012 (policia.gob.es)



TASA 790 CÓDIGO 012

- ☐ Notorized confirmation of payment that you first fill out online and then take to the bank in order to make the payment.
- ☐ This fee is required when: 1) You apply for your TIE for the first time. 2) You apply for a TIE renewal. 3) You apply for an authorization to return.
- ☐ The bank will return you a stamped copy so that you can take it to your appointment.



FOREIGNER IDENTITY CARD – Step 6

FORM (EX-17)

- ☐ Deadline: within one month after entering Spain. It must be signed physically.
- ☐ You will need two signed copies for your appointment.
- ☐ For more information about the official forms and required documents to apply for your TIE, see the Language Assistants Guide in Spain 2024-25

	de Extranjero (TIE) (LO 4/2000 y RO 56//20	ntided 11)	Fet	do registro	
1) DATOS DEL EXTRAN	JERO/A				
PASAPORIE	NI	i) Nesmatucino		10000 2 1 1 1 1 1 2 1	2077. 2
1er Apolisto		2 Apolisio			-
Nombre				Sexu?!	ППи
Feshade negmento7	/ Lugar		Pais		ш
Nacionalidad	Same authority	Estado civili?	s∏cГ	MID	∏ s _a F
Nombre del padre	Non	re de la madre	-		
				No.	Fe
Domicilio en España					
		CP.	Province	4	
Domicilio en España	E-mail	CP	Provincia		
Dometio en España Local dad Telébrio minil Representante legal, en su caso	Entante a efectos de	DNV	NEPAS	Tì	UD(S
Dometio en España Local dad Telébrio minil Representante legal, en su caso		DNV	NEPAS	SOLICIT	0.000
Domeston on Expedits Local dad Teléfono mitral Representante legal, en ou caso 2) DATOS DEL REPRESE		DNV	NEPAS IÓN DE LA S	SOLICIT	0.000
Domesia on España Local dud Teldicon mini Representante legal, en au saso 2) DATOS DEL REPRES Nombre/Razón Social		DNV	NEPAS IÓN DE LA S	TO SOLICIT CIFAS	UD ⁽⁵
Damelio en España Local dad Teléfono mária Representante legal, en su osso 2) DATOS DEL REPRESI Monthed Ranán Social Damialio en España Local dad Local dad	ENTANTE A EFECTOS DE	DNV PRESENTAC Province	NEFAS IÓN DE LA S	SOLICIT DEAS NP	UD ^{IS}
Damelio en España Local dad Teléfono máxil Representante legal, en ou ceso 2) DATOS DEL REPRESI NombreSanán Social Dominillo en España Local dad	ENTANTE A EFECTOS DE	DNU PRESENTAC	NEFAS IÓN DE LA S	TO SOLICIT CIFAS	UD ^{IS}
Domestin on Expansis Local dard Telefono mitral Representante legal, en au osso 2) DATOS DEL REPRESI Nombed Randn Social Domistillo en Expansis Local data	ENTANTE A EFECTOS DE	DNV PRESENTAC Province	NEFAS IÓN DE LA S	SOLICIT DEAS NP	UD ⁽⁵
Domestin on Expansis Local dard Telefono mitral Representante legal, en au osso 2) DATOS DEL REPRESI Nombed Randn Social Domistillo en Expansis Local data	ENTANTE A EFECTOS DE CP. I-mai	DNV PRESENTAC Province	NEFAS IÓN DE LA S	TI SOLICIT CIPAS NP	UD ⁽⁵
Damelo en España Local dad Telstono máxil Pepresentante legal, en ou osoo 2) DATOS DEL REPRESI Nombre Sauón Social Dominito en España Local ded Local ded Local ded Aloprocentante legal, en su casa 3) DOMICILIO A EFECTI Nombre Sauón Social Dominito en España Local ded Local d	CP. H-mal OS DE NOTIFICACIONES	DNV PRESENTAC Province	NEPAS IÓN DE LA S DM/MI	TI BOLICIT DPAS NP	UD ⁽⁵
Demelo on España Local dad Teldono máril Representante legal, en au seso 2) DATOS DEL REPRESI Nombre Razón Social Dominito en España Local dad Lectoro móril Representante legal, on su caso 3) DOMICILIO A EFECTI Nombre Razón Social	ENTANTE A EFECTOS DE CP. I-mai	DNV PRESENTAC Province	NEPAS IÓN DE LA S DM/MI	TI SOLICIT CIPAS NP	UD ^{IS}



FOREIGNER IDENTITY CARD


Renewal language assistant

Renewal language assistant: It is necessary to apply for the renewal of your TIE. This process is called an **extension of studies**. You must request it and, once it has been approved, you can submit the application documents for the renewal of your TIE. You will only have one month to submit the required documents starting from the date that you received the approval notification.


- **How to apply** (same documents as to apply for the TIE): By providing the following documents and paying the corresponding fee:
- ☐ Original and a photocopy of your **passport** with the border entry stamp made at the checkpoint, and visa.
- ☐ 3 recent color photographs with a white background.
- ☐ Original and a photocopy of the Placement Letter as Language Assistant issued by the Ministry of Education.
- ☐ Proof of payment of the corresponding fee.
- ☐ Official form <u>EX-17</u>, in duplicate, fully completed and signed.

To apply for an extension of studies or extension of stay (if you entered Spain with a student visa up to six months and you didn't get your TIE), you have to fill in the Official form EX-00.

While you receive the new TIE it is possible to leave Spain, upon request for a return authorization, with the Official form EX-13.



We advise you to register at your country's embassy. See addresses at the end of the GUIDE



OTHER MATTERS 2

Learn Spanish at the Escuelas Oficiales de Idiomas (Official Language Schools). Find the closest school to where you will be living to ask for further information.

For further information, please feel free to contact us

Official Language Schools of Madrid with Spanish classes



















Do you want to study **SPANISH?** The Escuelas Oficiales de Idiomas (Official Language Schools) of Madrid are your best option Wide variety of courses Levels from A1 to C2 Affordable prices 8 official schools Official certifications Other languages Specialized teachers

Take your time to watch the helpful tutorials you will find on the following link:

ESSENTIAL DOCUMENTS TUTORIALS

Contact us at:

auxiliares.conv@educacion.gob.es

CONTACT

auxiliares.conv@educacion.gob.es

